VALUE PLUS SERIES

T42S/T42L/T42F

CLASSIC™ LINE





Model T42L Long Traditional Panel with Optional Sunset 603 Window Design

With a two-layer construction of steel plus 1-5/16" of polystyrene insulation, Models T42S, T42L, and T42F are built to be energy efficient and durable. Three panel options, five finished colors, as well as many beautiful window options, provide the right look for your home's style.



Calculated door section R-value is in accordance with DASMA TDS-163.









EXPIRES 12-31-10



VALUE PLUS SERIES T428/T42L/T42F

Model T42S Short Traditional Panel with Optional Madison 611 Window Design

DETAIL



Deep panel edging and natural embossed woodgrain texture improve appearance close-up and from the curb.


STYLE



T42L Traditional Long Ideal for ranch style homes.



T42F Flush Perfect for contemporary and some transitional style homes.



COLOR







Almond



Chocolate

Due to the printing process colors may vary.

Model T42F, Flush Panel with Woodgrain Design

- 1 Heavy-duty 24 gauge steel skin with 1-5/16" thick polystyrene insulation provides comfort, energy efficiency and quiet operation; door thickness is 2".
- 2 Patented Safe-T-Bracket® helps prevent serious injury that could occur if the bottom bracket were removed with the garage door closed and under tension.
- 3 Bottom weatherseal in a rust-proof aluminum retainer helps prevent elements from entering garage.
- 4 Tongue-and-groove joint helps seal out wind, rain and snow.




Illustration is for component location purposes only. Actual product has pilot holes on end stiles.

- 5 Galvanized steel hinges are durable, reliable and secure.
- 6 Top quality nylon rollers provide durability and quiet operation.
- 7 Inside/outside step plates and grip handles make doors easy and safe to operate.

Four spring options available: Galvanized torsion, EZ-SET® torsion springs (galvanized), extension springs with containment cables, and EZ-SET® extension springs.

Doors range from 6' to 16' high and 6'0" to 20'0" wide. Consult your Clopay dealer for size options.

Galvanized Torsion Spring

Corrosion-resistant, galvanized torsion springs look better and last up to 50% longer than industry standard springs.



Due to some height and weight restrictions, not all product offerings include galvanized torsion spring.

Step Plate/Lift Handle

Color matched exterior step plate/grip handles are durable, attractive and allow for safe opening and closing of your door.



Rust-Prevention System

Steel skins are protected through a tough, layered coating system, including a hotdipped galvanized layer, a protective



metal oxide pretreatment, and a baked-on primer and top coat.



Clopay is committed to designing, manufacturing and distributing garage doors that enhance the beauty, safety and value of your home while minimizing the impact on the environment.

The T42 Series help conserve natural resources by providing a durable, reliable, low-maintenance, energy efficient door insulated with environmentally safe, polystyrene. The T42 Series (solid door) qualifies for the Federal Energy Tax Credit. Steel doors and hardware are impervious to moisture and will not rot, warp, crack or fade, and the steel used in Clopay's doors is made from over 75% recycled content. All Clopay doors are made in the U.S., minimizing shipping, damage and handling.

Visit our website for more details on Clopay's green practices and the tax credit qualifications.

clopaydoor.com/cgreen.aspx





WINDOW **OPTIONS**

Inspired by current architectural trends, our windows add natural light to your garage while adding curb appeal to your home. All Clopay window frames are UV-protected and are color matched to our prefinished door colors. Window frames screw in from the inside for easy glass replacement or to change designs.

Designer Collection Windows

Available in short or long panel designs, Clopay's Designer Collection Windows are created to complement many home styles.

Leaded Series

Kristin™



T428 | T42F

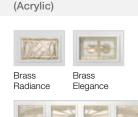
T42S* | T42L | T42F

Orleans




Studio[™] Series

(Acrylic)



Leaded Series



Roselle™

Trenton™



Marquise

(Glass)

Brilliance® Series

Trillian









Brass Sun Burst











Trenton™

Classic Collection Windows

UV-protected cellular plastic insert designs snap into either the inside or outside of the window frame for easy cleaning or to change designs. Windows are offered in single strength, double strength, acrylic or obscure glass.



T428 | T42F

T42S* | T42L | T42F































Sunset 605

* Panel emboss may not align on long window with short panels. Some size limitations apply.

† Shown with clear glass. Acrylic and obscure glass optional.

Visit clopay.com or call 1-800-2CLOPAY (800-225-6729) for more information on Clopay, America's Favorite Garage Doors. Follow us on facebook.com/ClopayGarageDoors,

